

# 22-23 Climate Survey for Campus-based Staff

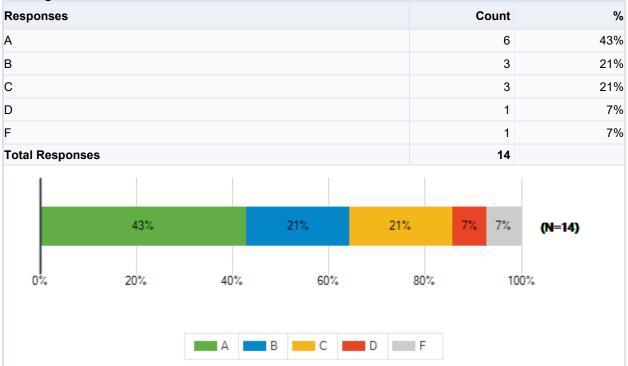
Survey Results

Navarro Middle School

Lamar Consolidated ISD February 1 - 22, 2023

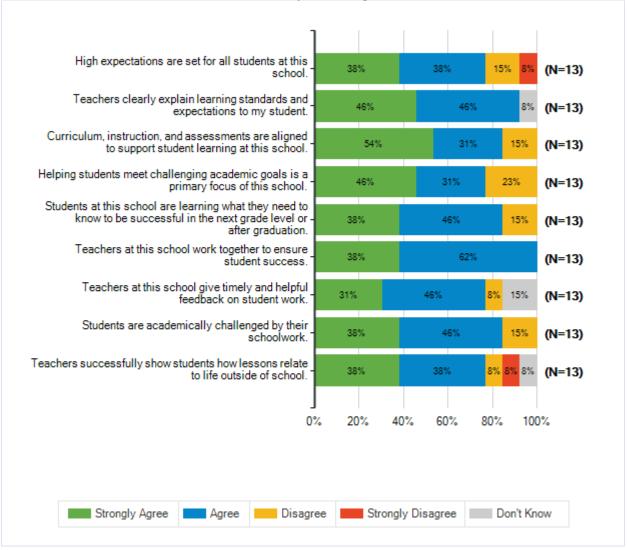


Students receive grades of A, B, C, D or F to report the quality of their work. What grade would you give the overall quality of the education at your school? On this scale, A represents outstanding, C is average and F is failing.



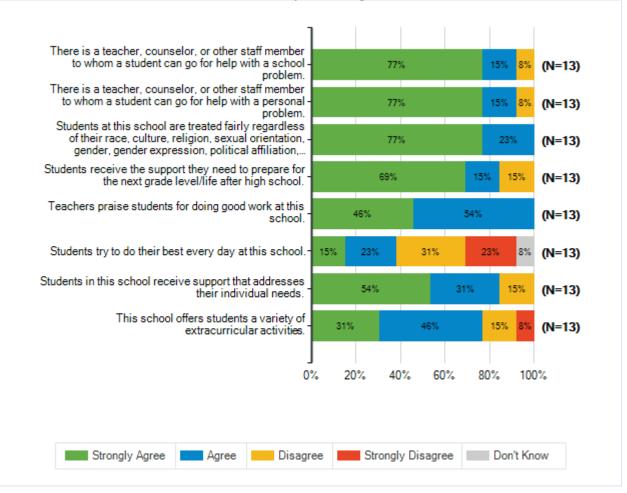
| How strongly do you agree or disagree with each of the following statements?                          |       |
|---|-------|
| Below are statements about the quality of education your students receive at this school. As you resp | oond, |
| please think about your experiences this school year.   |       |

|     |   | Strongly<br>Agree | Agree | Disagree | Strongly<br>Disagree | Don't Know | Total<br>Responses |
|-----|---|-------------------|-------|----------|----------------------|------------|--------------------|
|     | High expectations are set for   | 5                 | 5     | 2        | 1                    | 0          |                    |
| (a) | all students at this school.  | 38%               | 38%   | 15%      | 8%                   | 0%         | 13                 |
|     | Teachers clearly explain  | 6                 | 6     | 0        | 0                    | 1          |                    |
| (b) | learning standards and expectations to my student.                        | 46%               | 46%   | 0%       | 0%                   | 8%         | 13                 |
|     | Curriculum, instruction, and  | 7                 | 4     | 2        | 0                    | 0          |                    |
| (c) | assessments are aligned to<br>support student learning at<br>this school. | 54%               | 31%   | 15%      | 0%                   | 0%         | 13                 |
|     | Helping students meet   | 6                 | 4     | 3        | 0                    | 0          |                    |
| (d) | challenging academic goals is a primary focus of this school.             | 46%               | 31%   | 23%      | 0%                   | 0%         | 13                 |
|     | Students at this school are learning what they need to                    | 5                 | 6     | 2        | 0                    | 0          |                    |
| (e) | know to be successful in the<br>next grade level or after<br>graduation.  | 38%               | 46%   | 15%      | 0%                   | 0%         | 13                 |
|     | Teachers at this school work  | 5                 | 8     | 0        | 0                    | 0          |                    |
| (f) | together to ensure student success.                                       | 38%               | 62%   | 0%       | 0%                   | 0%         | 13                 |
|     | Teachers at this school give  | 4                 | 6     | 1        | 0                    | 2          |                    |
| (g) | timely and helpful feedback on student work.                              | 31%               | 46%   | 8%       | 0%                   | 15%        | 13                 |
|     | Students are academically   | 5                 | 6     | 2        | 0                    | 0          |                    |
| (h) | challenged by their schoolwork.   | 38%               | 46%   | 15%      | 0%                   | 0%         | 13                 |
|     | Teachers successfully show  | 5                 | 5     | 1        | 1                    | 1          |                    |
| (i) | students how lessons relate to life outside of school.                    | 38%               | 38%   | 8%       | 8%                   | 8%         | 13                 |

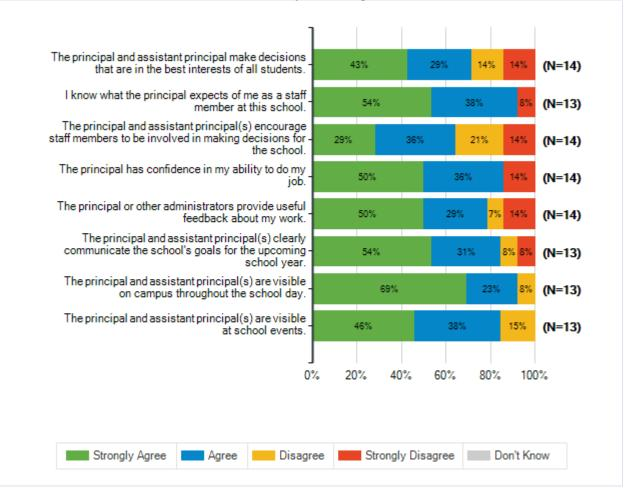


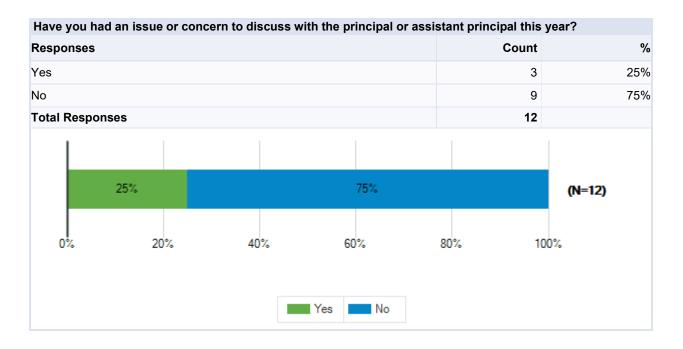
How strongly do you agree or disagree with each of the following statements?

|     |   | Strongly<br>Agree | Agree | Disagree | Strongly<br>Disagree | Don't Know | Total<br>Responses |
|-----|---|-------------------|-------|----------|----------------------|------------|--------------------|
|     | There is a teacher, counselor, or other staff member to   | 10                | 2     | 1        | 0                    | 0          |                    |
| (a) | whom a student can go for<br>help with a school problem.  | 77%               | 15%   | 8%       | 0%                   | 0%         | 13                 |
|     | There is a teacher, counselor, or other staff member to   | 10                | 2     | 1        | 0                    | 0          |                    |
| b)  | whom a student can go for<br>help with a personal problem.  | 77%               | 15%   | 8%       | 0%                   | 0%         | 13                 |
|     | Students at this school are<br>treated fairly regardless of<br>their race, culture, religion,<br>sexual crientation, gender | 10                | 3     | 0        | 0                    | 0          |                    |
| c)  | sexual orientation, gender,<br>gender expression, political<br>affiliation, physical<br>appearance or ability.              | 77%               | 23%   | 0%       | 0%                   | 0%         | 13                 |
|     | Students receive the support they need to prepare for the   | 9                 | 2     | 2        | 0                    | 0          |                    |
| d)  | next grade level/life after high school.  | 69%               | 15%   | 15%      | 0%                   | 0%         | 13                 |
|     | Teachers praise students for  | 6                 | 7     | 0        | 0                    | 0          |                    |
| e)  | doing good work at this school.   | 46%               | 54%   | 0%       | 0%                   | 0%         | 13                 |
|     | Studente truite de their heet   | 2                 | 3     | 4        | 3                    | 1          |                    |
| (f) | Students try to do their best every day at this school.   | 15%               | 23%   | 31%      | 23%                  | 8%         | 13                 |
|     | Students in this school receive support that  | 7                 | 4     | 2        | 0                    | 0          |                    |
| g)  | addresses their individual needs.   | 54%               | 31%   | 15%      | 0%                   | 0%         | 13                 |
|     | This school offers students a   | 4                 | 6     | 2        | 1                    | 0          |                    |
| h)  | variety of extracurricular<br>activities.   | 31%               | 46%   | 15%      | 8%                   | 0%         | 13                 |



|     | periences this school year.  | 04                |       |          | Otras 1              |            | <b>T</b> - 4 - 1   |
|-----|--|-------------------|-------|----------|----------------------|------------|--------------------|
|     |  | Strongly<br>Agree | Agree | Disagree | Strongly<br>Disagree | Don't Know | Total<br>Responses |
|     | The principal and assistant principal make decisions that are in the best interests of all | 6                 | 4     | 2        | 2                    | 0          |                    |
| (a) | are in the best interests of all students.   | 43%               | 29%   | 14%      | 14%                  | 0%         | 14                 |
|     | I know what the principal  | 7                 | 5     | 0        | 1                    | 0          |                    |
| (b) | expects of me as a staff member at this school.  | 54%               | 38%   | 0%       | 8%                   | 0%         | 13                 |
|     | The principal and assistant principal(s) encourage staff                                   | 4                 | 5     | 3        | 2                    | 0          |                    |
| (c) | members to be involved in making decisions for the school.                                 | 29%               | 36%   | 21%      | 14%                  | 0%         | 14                 |
|     | The principal has confidence   | 7                 | 5     | 0        | 2                    | 0          |                    |
| (d) | in my ability to do my job.  | 50%               | 36%   | 0%       | 14%                  | 0%         | 14                 |
|     | The principal or other   | 7                 | 4     | 1        | 2                    | 0          |                    |
| e)  | administrators provide useful feedback about my work.                                      | 50%               | 29%   | 7%       | 14%                  | 0%         | 14                 |
|     | The principal and assistant principal(s) clearly   | 7                 | 4     | 1        | 1                    | 0          |                    |
| (f) | communicate the school's goals for the upcoming school year.                               | 54%               | 31%   | 8%       | 8%                   | 0%         | 13                 |
|     | The principal and assistant principal(s) are visible on campus throughout the              | 9                 | 3     | 1        | 0                    | 0          |                    |
| g)  | campus throughout the school day.  | 69%               | 23%   | 8%       | 0%                   | 0%         | 13                 |
|     | The principal and assistant  | 6                 | 5     | 2        | 0                    | 0          |                    |
| (h) | principal(s) are visible at<br>school events.  | 46%               | 38%   | 15%      | 0%                   | 0%         | 13                 |





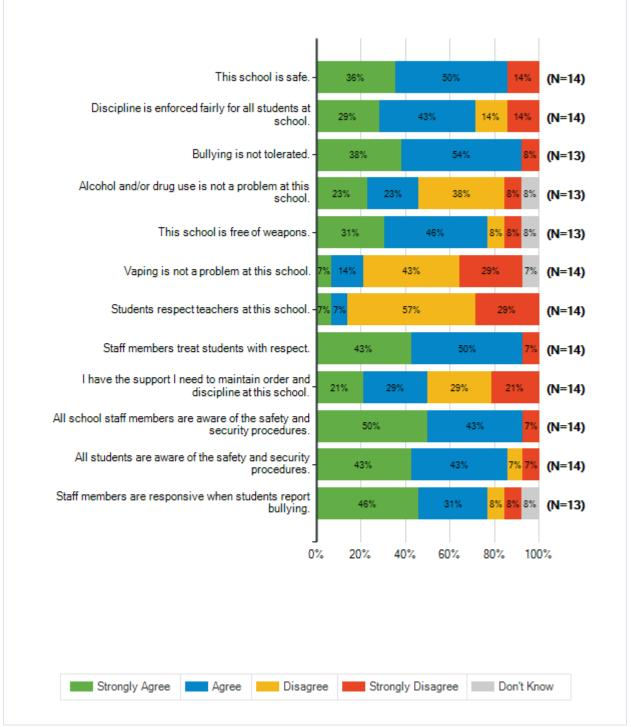
| Wł  | nen you have had an issue o             |                             | o discuss wit                | h a school ad |                      |            |                    |
|-----|---|-----------------------------|------------------------------|---------------|----------------------|------------|--------------------|
|     |   | Strongly<br>Agree           | Agree                        | Disagree      | Strongly<br>Disagree | Don't Know | Total<br>Responses |
|     | he or she was available to              | 1                           | 1                            | 0             | 1                    | 0          |                    |
| (a) | talk to you.                            | 33%                         | 33%                          | 0%            | 33%                  | 0%         | 3                  |
|     | he or she was courteous                 | 1                           | 1                            | 0             | 1                    | 0          |                    |
| (b) | and listened to your concerns.          | 33%                         | 33%                          | 0%            | 33%                  | 0%         | 3                  |
|     | he or she responded to                  | 1                           | 1                            | 0             | 1                    | 0          |                    |
| (c) | your concerns in a professional manner. | 33%                         | 33%                          | 0%            | 33%                  | 0%         | 3                  |
|     | he or the resolved your                 | 1                           | 0                            | 1             | 1                    | 0          |                    |
| (d) | he or she resolved your concerns.       | 33%                         | 0%                           | 33%           | 33%                  | 0%         | 3                  |
|     | ne er ane we                            |                             | o tane to you.               |               | CONV.                |            | n-3)               |
|     | he or she wa                            | as available to             | o talk to you                | 33%           | 33%                  | 33%        | (N=3)              |
|     | he or she was court                     | eous and liste              | ened to your _<br>concerns.  | 33%           | 33%                  | 33% (      | (N=3)              |
|     |   |                             |                              |               |                      |            |                    |
|     | he or she respon                        | ded to your co<br>professio | oncerns in a<br>onal manner. | 33%           | 33%                  | 33%        | (N=3)              |
|     | he or sh                                | e resolved you              | ur concerns                  | 33%           | 33%                  | 33%        | (N=3)              |
|     |   |                             |                              |               |                      |            |                    |
|     |   |                             | ]<br>0%                      | . 20% 4       | 40% 60%              | 80% 100%   |                    |
|     |   |                             | 078                          | . 2010 -      | .0.0                 | 50% 100%   | •                  |
|     |   |                             |                              |               |                      |            |                    |

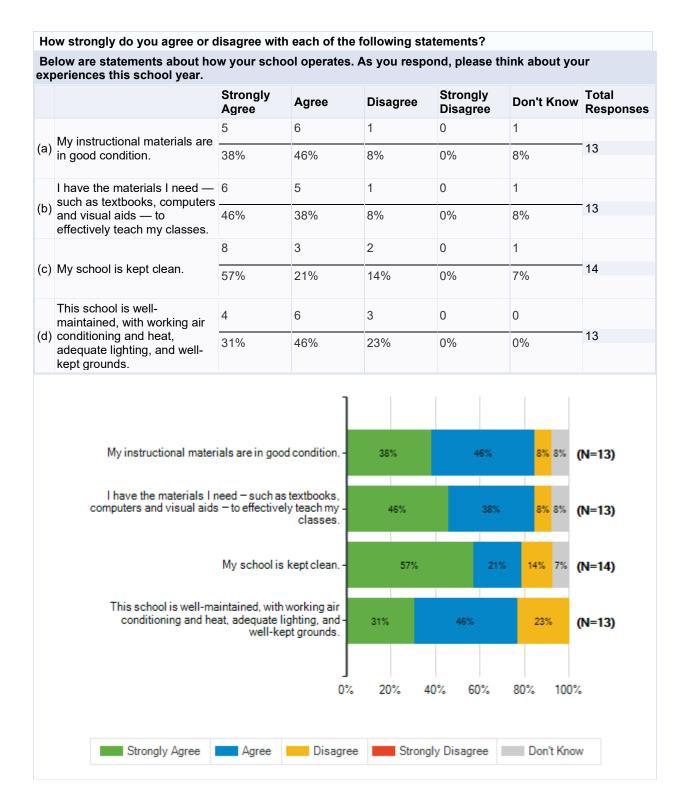
How strongly do you agree or disagree with each of the following statements?

|     |   | Strongly<br>Agree             | Agree                          | Disagree | Strongly<br>Disagree | Don't Know                    | Total<br>Response |
|-----|---|-------------------------------|--------------------------------|----------|----------------------|-------------------------------|-------------------|
|     | I regularly communicate with                              | 4                             | 6                              | 1        | 1                    | 1                             |                   |
| a)  | parents about their child's academic achievements.        | 31%                           | 46%                            | 8%       | 8%                   | 8%                            | 13                |
|     | Parents support me when                                   | 4                             | 4                              | 3        | 0                    | 2                             |                   |
| b)  | addressing an academic problem with their child.          | 31%                           | 31%                            | 23%      | 0%                   | 15%                           | 13                |
|     | Parents support me when                                   | 2                             | 6                              | 2        | 1                    | 2                             |                   |
| c)  | addressing a behavior problem with their child.           | 15%                           | 46%                            | 15%      | 8%                   | 15%                           | 13                |
|     | Parent input about student                                | 6                             | 5                              | 1        | 0                    | 1                             |                   |
| (d) | learning needs is respected<br>and valued at this school. | 46%                           | 38%                            | 8%       | 0%                   | 8%                            | 13                |
|     | Parent input is used to                                   | 5                             | 3                              | 3        | 0                    | 2                             |                   |
| e)  | improve instruction at this school.                       | 38%                           | 23%                            | 23%      | 0%                   | 15%                           | 13                |
|     | l regularly communica<br>child's                          | te with parent<br>academic ac | s about their<br>hievements.   | 31%      | 46%                  | <mark>8% 8%</mark> 8% (       | N=13)             |
| P   | arents support me when address                            | ing an acader<br>wit          | mic problem<br>h their child.  | 31%      | 31%                  | 23% 15% (                     | N=13)             |
|     |   |                               |                                |          |                      |                               |                   |
|     | Parents support me when addre                             | ssing a behav<br>wit          | /ior problem<br>h their child. | 15% 4    | 6% 15                | <sup>5%</sup> 8% 15% <b>(</b> | N=13)             |
|     | Parent input about student lea                            |                               | is respected<br>this school.   | 46%      | 38%                  | <mark>8%</mark> 8% (          | N=13)             |
|     | Parent input is used to i                                 | mprove instru                 | uction at this<br>school.      | 38%      | 23%                  | 23% 15% <b>(</b>              | N=13)             |
|     |   |                               | [                              |          | 000 0000             | 0000 40000                    |                   |
|     |   |                               | 0%                             | \$ 20% 4 | 40% 60%              | 80% 100%                      | •                 |
|     |   |                               |                                |          |                      |                               |                   |

How strongly do you agree or disagree with each of the following statements? Below are statements related to safety and behavior. As you respond, please think about your experiences this school year.

|     |   | Strongly<br>Agree | Agree | Disagree | Strongly<br>Disagree | Don't Know | Total<br>Responses |
|-----|---|-------------------|-------|----------|----------------------|------------|--------------------|
|     |   | 5                 | 7     | 0        | 2                    | 0          |                    |
| (a) | This school is safe.                                      | 36%               | 50%   | 0%       | 14%                  | 0%         | 14                 |
|     | Discipling is opforced fairly for                         | 4                 | 6     | 2        | 2                    | 0          |                    |
| (b) | Discipline is enforced fairly for all students at school. | 29%               | 43%   | 14%      | 14%                  | 0%         | 14                 |
|     |   | 5                 | 7     | 0        | 1                    | 0          |                    |
| (c) | Bullying is not tolerated.                                | 38%               | 54%   | 0%       | 8%                   | 0%         | 13                 |
|     | Alcohol and/or drug use is not                            | 3                 | 3     | 5        | 1                    | 1          |                    |
| (d) | Alcohol and/or drug use is not a problem at this school.  | 23%               | 23%   | 38%      | 8%                   | 8%         | 13                 |
|     | This school is free of                                    | 4                 | 6     | 1        | 1                    | 1          |                    |
| (e) | weapons.  | 31%               | 46%   | 8%       | 8%                   | 8%         | 13                 |
|     | Vaping is not a problem at                                | 1                 | 2     | 6        | 4                    | 1          |                    |
| (f) | this school.  | 7%                | 14%   | 43%      | 29%                  | 7%         | 14                 |
|     | Students respect teachers at                              | 1                 | 1     | 8        | 4                    | 0          |                    |
| (g) | this school.  | 7%                | 7%    | 57%      | 29%                  | 0%         | 14                 |
|     | Staff members treat students                              | 6                 | 7     | 0        | 1                    | 0          |                    |
| (h) | with respect.   | 43%               | 50%   | 0%       | 7%                   | 0%         | 14                 |
|     | I have the support I need to                              | 3                 | 4     | 4        | 3                    | 0          |                    |
| (i) | maintain order and discipline at this school.             | 21%               | 29%   | 29%      | 21%                  | 0%         | 14                 |
|     | All school staff members are                              | 7                 | 6     | 0        | 1                    | 0          |                    |
| (j) | aware of the safety and security procedures.              | 50%               | 43%   | 0%       | 7%                   | 0%         | 14                 |
|     | All students are aware of the                             | 6                 | 6     | 1        | 1                    | 0          |                    |
| (k) | safety and security procedures.                           | 43%               | 43%   | 7%       | 7%                   | 0%         | 14                 |
|     | Staff members are   | 6                 | 4     | 1        | 1                    | 1          |                    |
| (I) | responsive when students<br>report bullying.              | 46%               | 31%   | 8%       | 8%                   | 8%         | 13                 |





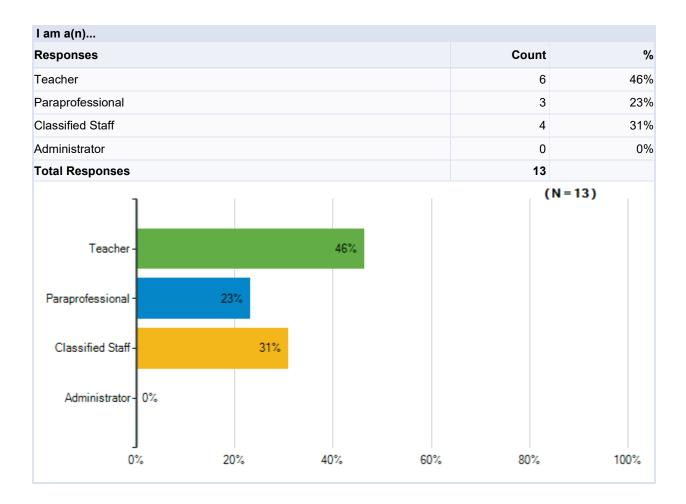
|     |  | Strongly<br>Agree                 | Agree                         | Disagree | Strongly<br>Disagree | Don't Know | Total<br>Responses |
|-----|--|-----------------------------------|-------------------------------|----------|----------------------|------------|--------------------|
|     | Collaboration is encouraged                        | 8                                 | 5                             | 0        | 0                    | 0          |                    |
| a)  | among teachers and staff at this school.           | 62%                               | 38%                           | 0%       | 0%                   | 0%         | 13                 |
|     | I feel respected and<br>supported by the principal | 6                                 | 3                             | 3        | 2                    | 0          |                    |
| (b) | and other administrators at this school.           | 43%                               | 21%                           | 21%      | 14%                  | 0%         | 14                 |
|     | I feel respected and                               | 8                                 | 5                             | 1        | 0                    | 0          |                    |
| (c) | supported by other teachers at this school.        | 57%                               | 36%                           | 7%       | 0%                   | 0%         | 14                 |
|     |  | 7                                 | 3                             | 3        | 1                    | 0          |                    |
| (d) | I enjoy working at this school.                    | 50%                               | 21%                           | 21%      | 7%                   | 0%         | 14                 |
|     |  | at                                | this school.                  | 0276     |                      | 0078       | <b>13</b>          |
|     | Collaboration is encouraged                        |                                   | ers and staff<br>this school. | 62%      |                      | 38% (      | N=13)              |
|     | I feel respected and supp<br>other adn             | orted by the p<br>ninistrators at | rincipal and<br>this school.  | 43%      | 21%                  | 21% 14% (  | N=14)              |
|     | I feel respected and supp                          | orted by other                    | teachers at<br>this school.   | 57%      |                      | 36% 7% (   | N=14)              |
|     | l enj  | oy working at                     | tthis school                  | 50%      | 21%                  | 21% 7% (   | N=14)              |
|     |  |                                   |                               |          |                      |            |                    |
|     |  |                                   | 0%                            | 20% 4    | 0% 60%               | 80% 100%   |                    |

| Ho | w strongly do you agree or d                              | lisagree with                   | n each of the                | e following sta | atements?            |                          |                    |
|----|---|---------------------------------|------------------------------|-----------------|----------------------|--------------------------|--------------------|
|    | low are additional statement<br>s school year.            | s about staf                    | f support. A                 | s you respon    | d, please thin       | k about your e           | experiences        |
|    |   | Strongly<br>Agree               | Agree                        | Disagree        | Strongly<br>Disagree | Don't Know               | Total<br>Responses |
|    | There is someone I can go to in my department/school to   | 8                               | 5                            | 0               | 0                    | 0                        |                    |
| a) | help me with a school<br>problem.                         | 62%                             | 38%                          | 0%              | 0%                   | 0%                       | 13                 |
|    | There is someone I can go to                              | 6                               | 5                            | 0               | 1                    | 1                        |                    |
| b) | in my school/district to help me with a personal problem. | 46%                             | 38%                          | 0%              | 8%                   | 8%                       | 13                 |
|    | My principal/direct supervisor                            | 8                               | 3                            | 1               | 1                    | 0                        |                    |
| c) | interacts with me on a regular basis.                     | 62%                             | 23%                          | 8%              | 8%                   | 0%                       | 13                 |
|    | Maximum sin statutes at sum smaller                       | 7                               | 4                            | 1               | 1                    | 0                        |                    |
| d) | My principal/direct supervisor is available when needed.  | 54%                             | 31%                          | 8%              | 8%                   | 0%                       | 13                 |
|    |   | 8                               | 5                            | 0               | 0                    | 0                        |                    |
| e) | I ask for help when I need it.                            | 62%                             | 38%                          | 0%              | 0%                   | 0%                       | 13                 |
|    | There is someone I can go to<br>to help n                 | in my departn<br>ne with a scho | nent/school_<br>ol problem.  | 62%             |                      | 38% (                    | N=13)              |
|    | There is someone I can go<br>help me                      | to in my schoo<br>with a person |                              | 46%             | 38%                  | <mark>8%</mark> 8% (     | N=13)              |
|    | My principal/direct supervis                              |                                 | vith me on a<br>gular basis. | 62%             | 2                    | 13% <mark>8%</mark> 8% ( | N=13)              |
|    | My principal/direct sup                                   | ervisor is ava                  | ilable when<br>needed.       | 54%             | 31                   | % <mark>8% 8%</mark> (   | N=13)              |
|    | l as  | sk for help wh                  | en Ineedit                   | 62%             |                      | 38% (                    | N=13)              |
|    |   |                                 | ]<br>0%                      | 20% 4           | 40% 60%              | 80% 100%                 |                    |
|    | Strongly Agree  | Agree                           | Disagre                      | e Strong        | gly Disagree         | Don't Knov               | v                  |

|    |  | Strongly<br>Agree | Agree                        | Disagree | Strongly<br>Disagree | Don't Know          | Total<br>Responses |
|----|--|-------------------|------------------------------|----------|----------------------|---------------------|--------------------|
|    | LCISD offers quality   | 7                 | 3                            | 2        | 1                    | 0                   |                    |
| a) | professional development opportunities.  | 54%               | 23%                          | 15%      | 8%                   | 0%                  | 13                 |
|    | I have been provided with<br>professional development<br>opportunities and/or training | 9                 | 2                            | 2        | 0                    | 0                   |                    |
| b) | to meet the current<br>requirements and<br>expectations of my job.                     | 69%               | 15%                          | 15%      | 0%                   | 0%                  | 13                 |
|    | I feel proposed to meet the  | 7                 | 6                            | 0        | 0                    | 0                   |                    |
| c) | I feel prepared to meet the needs of my students.                                      | 54%               | 46%                          | 0%       | 0%                   | 0%                  | 13                 |
|    | I am provided resources to   | 6                 | 6                            | 1        | 0                    | 0                   |                    |
| d) | meet the needs of my students.   | 46%               | 46%                          | 8%       | 0%                   | 0%                  | 13                 |
|    | LCISD offers quality   |                   | levelopment<br>pportunities. | 54%      | 23%                  | 15% 8% (            | N=13)              |
|    | I have been provided with<br>opportunities and/or t<br>requirements a                  | raining to mee    | t the current -              | 691      | 6                    | 15% 15% (           | N=13)              |
|    | I feel prepared to meet  | the needs of r    | ny students                  | 54%      |                      | 46% (               | N=13)              |
|    | I am provided resource   | s to meet the     | needs of my<br>students.     | 46%      | 463                  | % <mark>8%</mark> ( | N=13)              |
|    |  |                   | ſ                            |          |                      | 80% 100%            |                    |

|     |  | Strongly<br>Agree   | Agree  | Disagree   | Strongly<br>Disagree | Don't Know                     | Total<br>Responses |
|-----|--|---|--|------------|----------------------|--------------------------------|--------------------|
|     | All students have equitable                                    | 9   | 3  | 1          | 0                    | 0                              | Reeponee           |
| (a) | access and opportunity to succeed.                             | 69%   | 23%  | 8%         | 0%                   | 0%                             | 13                 |
|     | The district distributes                                       | 5   | 3  | 2          | 1                    | 2                              |                    |
| b)  | resources equitably to all schools in the district.            | 38%   | 23%  | 15%        | 8%                   | 15%                            | 13                 |
|     | The district equitably   | 6   | 4  | 2          | 1                    | 0                              |                    |
| (c) | represents students and<br>families of diverse<br>backgrounds. | 46%   | 31%  | 15%        | 8%                   | 0%                             | 13                 |
|     | The district treats students                                   | 6   | 4  | 2          | 1                    | 0                              |                    |
| (d) | equitably.   | 46%   | 31%  | 15%        | 8%                   | 0%                             | 13                 |
|     | Curriculum materials are                                       | 6   | 4  | 1          | 0                    | 2                              |                    |
| e)  | culturally diverse.  | 46%   | 31%  | 8%         | 0%                   | 15%                            | 13                 |
|     | All students have equitable                                    |   | succeed.   | 69%        | 6                    | 23% 8% (                       | N=13)              |
|     | The district distribute  | s resources eq<br>schools ir  | uitably to all<br>the district.                                | 38%        | 23% 15               | % <mark>8%</mark> 15% <b>(</b> | N=13)              |
|     | The district equitab   | schools ir  | the district. T  | 38%<br>46% | 23% 15<br>31%        |                                | N=13)<br>N=13)     |
|     | The district equitab<br>famili                                 | schools ir<br>ly represents s   | n the district.<br>students and<br>ackgrounds.                 |            |                      | 15% 8% (                       |                    |
|     | The district equitab<br>famili                                 | schools ir<br>ly represents s<br>es of diverse ba<br>et treats studen | n the district.<br>etudents and<br>ackgrounds.<br>ts equitably | 46%        | 31%                  | 15% 8% (                       | N=13)              |

|     |  | Strongly<br>Agree                   | Agree                           | Disagree | Strongly<br>Disagree | Don't Know            | Total<br>Responses |
|-----|--|-------------------------------------|---------------------------------|----------|----------------------|-----------------------|--------------------|
|     | School leaders and staff at  | 8                                   | 4                               | 1        | 0                    | 0                     |                    |
| (a) | my student's school are<br>welcoming to families of all<br>cultures.       | 62%                                 | 31%                             | 8%       | 0%                   | 0%                    | 13                 |
|     | School leaders and staff at  | 8                                   | 4                               | 1        | 0                    | 0                     |                    |
| (b) | my student's school are welcoming to families of all economic backgrounds. | 62%                                 | 31%                             | 8%       | 0%                   | 0%                    | 13                 |
|     | School leaders and staff at  | 8                                   | 4                               | 1        | 0                    | 0                     |                    |
| (c) | my student's school are welcoming to families of all races/ethnicities.    | 62%                                 | 31%                             | 8%       | 0%                   | 0%                    | 13                 |
|     | School leaders and staff at  | 8                                   | 5                               | 0        | 0                    | 0                     |                    |
| (d) | my student's school are<br>welcoming to families of all<br>religions.      | 62%                                 | 38%                             | 0%       | 0%                   | 0%                    | 13                 |
|     | School leaders and staff at my student's school are                        | 8                                   | 4                               | 1        | 0                    | 0                     |                    |
| e)  | welcoming to families who<br>speak languages other than<br>English.        | 62%                                 | 31%                             | 8%       | 0%                   | 0%                    | 13                 |
|     | School leaders and staff<br>welcoming                                      | at my student's<br>g to families of | s school are _<br>all cultures. | 62%      |                      | 31% <mark>8%</mark> ( | N=13)              |
|     | School leaders and staff<br>welcoming to families of a                     | at my student's<br>Il economic ba   | s school are<br>ackgrounds.     | 62%      |                      | 31% 8% (              | N=13)              |
|     | School leaders and staff<br>welcoming to famil                             |                                     |                                 | 62%      |                      | 31% 8% (              | N=13)              |
|     | _  |                                     |                                 |          |                      |                       | -                  |
|     | School leaders and staff<br>welcoming                                      | at my student's<br>to families of   | s school are<br>all religions.  | 62%      |                      |                       | N=13)              |
|     | School leaders and staff<br>welcoming to families who sp                   |                                     |                                 | 62%      |                      | 31% <mark>8%</mark> ( | N=13)              |
|     |  |                                     | 0%                              | 20%      | 40% 60%              | 80% 100%              | •                  |
|     |  |                                     |                                 |          |                      |                       |                    |

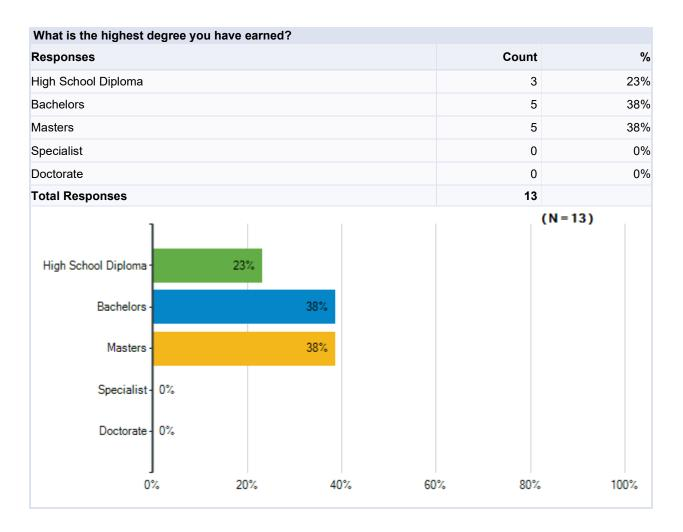


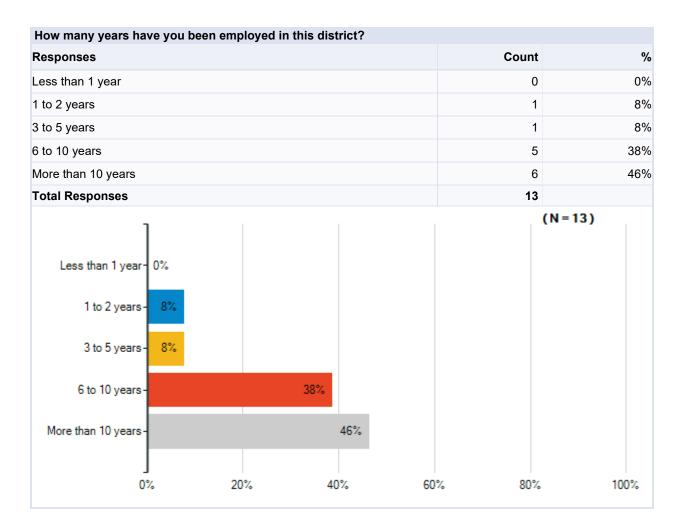
| What grade level(s) do you   | teach? |     |     |       |            |
|--|--------|-----|-----|-------|------------|
| Responses  |        |     |     | Count | %          |
| Pre-Kindergarten   |        |     |     | 0     | 0%         |
| Kindergarten   |        |     |     | 0     | 0%         |
| Grade 1  |        |     |     | 0     | 0%         |
| Grade 2  |        |     |     | 0     | 0%         |
| Grade 3  |        |     |     | 0     | 0%         |
| Grade 4  |        |     |     | 0     | 0%         |
| Grade 5  |        |     |     | 0     | 0%         |
| Grade 6  |        |     |     | 6     | 100%       |
| Grade 7  |        |     |     | 0     | 0%         |
| Grade 8  |        |     |     | 0     | 0%         |
| Grade 9  |        |     |     | 0     | 0%         |
| Grade 10   |        |     |     | 0     | 0%         |
| Grade 11   |        |     |     | 0     | 0%         |
| Grade 12   |        |     |     | 0     | 0%         |
| Total Unique Responses   |        |     |     | 6     |            |
| Total Responses  |        |     |     | 6     |            |
| Pre-Kindergarten - 0%<br>Kindergarten - 0%<br>Grade 1 - 0%<br>Grade 2 - 0%<br>Grade 3 - 0%<br>Grade 4 - 0%<br>Grade 5 - 0%<br>Grade 5 - 0%<br>Grade 7 - 0%<br>Grade 8 - 0% |        |     |     | (N =  | 6)<br>100% |
| Grade 9 - 0%<br>Grade 10 - 0%<br>Grade 11 - 0%<br>Grade 12 - 0%<br>0%  | 20%    | 40% | 60% | 80%   | 100%       |

Note: Multiple answers per participant possible. Percentages added may exceed 100 since a participant may select more than one answer for this question.

| Responses                           |       |     |   |     | Count | %    |
|-------------------------------------|-------|-----|---|-----|-------|------|
| Language Arts                       |       |     |   |     | 4     | 679  |
| Mathematics                         |       |     |   |     | 0     | 09   |
| Science                             |       |     |   |     | 0     | 09   |
| Social Studies                      |       |     |   |     | 0     | 09   |
| Foreign Languages                   |       |     |   |     | 0     | 09   |
|                                     |       |     |   |     | 2     | 339  |
| Art, Music, Other Performing Arts   |       |     |   |     |       |      |
| Special Education                   |       |     |   |     | 1     | 179  |
| English Language Learners           |       |     |   |     | 0     | 0%   |
| Physical Education                  |       |     |   |     | 0     | 0%   |
| Career/Vocational                   |       |     |   |     | 0     | 0%   |
| Not Applicable                      |       |     |   |     | 0     | 0%   |
| Other (Please specify)              |       |     |   |     | 0     | 0%   |
| Total Unique Responses              |       |     |   |     | 6     |      |
| Total Responses                     |       |     |   |     | 7     |      |
| -                                   |       |     |   |     | (N=6) |      |
| Language Arts -                     |       |     |   | 67% |       |      |
| Mathematics -                       | 0%    |     |   |     |       |      |
| Science -                           | 0%    |     |   |     |       |      |
| Social Studies-                     | 0%    |     |   |     |       |      |
| Foreign Languages -                 | 0%    |     |   |     |       |      |
| Art, Music, Other Performing Arts - |       | 33  | % |     |       |      |
| Special Education -                 | 17    | 7%  |   |     |       |      |
| English Language Learners -         | 0%    |     |   |     |       |      |
| Physical Education -                | 0%    |     |   |     |       |      |
| Career/Vocational -                 | 0%    |     |   |     |       |      |
| Not Applicable -                    | 0%    |     |   |     |       |      |
| Other (Please specify)              | 0%    |     |   |     |       |      |
|                                     | <br>% | 20% |   | 60% | 80%   | 100% |

**Note:** Multiple answers per participant possible. Percentages added may exceed 100 since a participant may select more than one answer for this question.





| Responses       Count         Asian   | Which of the following best descr  | ribes your rac | e/ethn | icity? |     |       |     |
|---|--|----------------|--------|--------|-----|-------|-----|
| Native Hawaiian or Pacific Islander Black or African American Ulti-Racial Ulti-Racial White American Indian and Alaska Native Total Responses Asian Native Hawaiian or Pacific Islander Asian Native Hawaiian or Pacific Islander Multi-Racial | Responses  |                |        |        |     | Count | %   |
| Black or African American   Multi-Racial 10   Hispanic or Latino 13   White 6   American Indian and Alaska Native 0   Total Responses 11   Native Hawaiian or Pacific Islander 0%   Black or African American 18%   Multi-Racial 0%   Hispanic or Latino 27%   White 55%  | Asian  |                |        |        |     | 0     | 0%  |
| Multi-Racial 0%<br>Hispanic or Latino 06<br>American Indian and Alaska Native 00<br>Total Responses 11<br>Native Hawaiian or Pacific Islander 0%<br>Black or African American Multi-Racial 0%<br>Hispanic or Latino 27%<br>White 55%  | Native Hawaiian or Pacific Islander  |                |        |        |     | 0     | 0%  |
| Hispanic or Latino 3<br>White 6<br>American Indian and Alaska Native 0<br>Total Responses 11<br>Native Hawaiian or Pacific Islander - 0%<br>Black or African American 18%<br>Multi-Racial - 0%<br>White - 27% 55%   | Black or African American  |                |        |        |     | 2     | 18% |
| White Merican Indian and Alaska Native Total Responses 11  Asian 0% Native Hawaiian or Pacific Islander Black or African American Multi-Racial 0% White 55%   | Multi-Racial   |                |        |        |     | 0     | 0%  |
| American Indian and Alaska Native Total Responses  Asian  Asian  0%  Native Hawaiian or Pacific Islander Black or African American Multi-Racial 0%  Hispanic or Latino Vhite  55%   | Hispanic or Latino   |                |        |        |     | 3     | 27% |
| Total Responses       11         Asian       0%         Native Hawaiian or Pacific Islander       0%         Black or African American       18%         Multi-Racial       0%         Hispanic or Latino       27%         White       55%   | White  |                |        |        |     | 6     | 55% |
| Asian - 0%<br>Native Hawaiian or Pacific Islander - 0%<br>Black or African American - 18%<br>Multi-Racial - 0%<br>Hispanic or Latino - 27%<br>White - 55%   | American Indian and Alaska Native  |                |        |        |     | 0     | 0%  |
| Asian - 0%<br>Native Hawaiian or Pacific Islander - 0%<br>Black or African American - 18%<br>Multi-Racial - 0%<br>Hispanic or Latino - 27%<br>White - 55%   | Total Responses  |                |        |        |     | 11    |     |
| 0% 20% 40% 60% 80%  | Native Hawaiian or Pacific Islander<br>Black or African American<br>Multi-Racial<br>Hispanic or Latino<br>White -<br>American Indian and Alaska Native - | 0% 18% 0%      |        |        | 55% |       |     |